

Type:



Project:

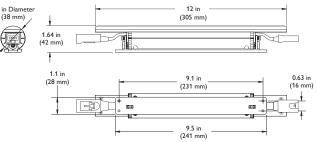
eW Cove MX Powercore

2700 K, Wide Beam Angle

Maximum output linear LED fixture for cove, general, and accent lighting

eW[®] Cove MX Powercore 1.5 in Diameter (38 mm) delivers the highest light output in the line of solid white linear cove lights from Philips Color Kinetics. With its superior light output, wide beam angle, and a range of fixed colors and color temperatures, eW Cove MX Powercore can be used for accent lighting and indirect general illumination, as well as the full range of wall and ceiling cove applications. Meets or exceeds the performance of comparable linear fluorescent strip cove lights while lowering installation, energy, and maintenance costs. Offers environmentally conscious buyers a green, energy-efficient lighting solution without sacrificing quality or quantity of light.

- Maximum light output eW Cove MX Powercore delivers fixed white or solid color light at up to 632 lumens per foot.
- Lower cost than comparable fluorescent strip lighting — Represents a cost-effective alternative to traditional cove lights with efficacy of up to 53.1 lm / W, competitive pricing, long useful life, and low-maintenancefree operation. Offers lower first and total cost than dimmable T5HO and 2-lamp T8 strip lights in typical cove applications.
- Multiple color temperature options for design and application flexibility — Available in four color temperatures, ranging from a warm 2700 K to a cool 4000 K, and four solid colors (Red, Green, Blue, and Amber).
- Integrates patented Powercore[®] technology
 Powercore rapidly, efficiently, and accurately controls power output to fixtures directly from line voltage, eliminating the need for external power supplies and lowering total system cost.



- Superior color consistency and accuracy

 Optibin[®], an advanced binning algorithm, exceeds the recognized standards for color quality to guarantee uniformity and consistency of hue and color temperature across LEDs, fixtures, and manufacturing runs.
- Support for multiple voltages Accepts power input of 100, 120, 208, 220 – 240, and 277 VAC, allowing consistent installation in any location around the world.
- Dimming capability Patented DIMand[®] technology offers smooth dimming capability with many electronic low voltage (ELV) dimmers for all input voltages.
- Simple installation Powercore delivers line voltage directly to the fixtures, simplifying installation and allowing product runs of 50 fixtures at 100 VAC to 139 fixtures at 277 VAC. Easy-to-install 4 ft (1.2 m) mounting tracks allow quick project setup.
- Easy mounting and positioning End-toend locking power connectors can make 180° turns. Fixtures rotate in 10° increments through a full 170°. Optional mounting tracks support vertical and overhead positioning. 1 ft (305 mm) and 5 ft (1.5 m) jumper cables can add extra space between fixtures.

For detailed product information, please refer to the eW Cove MX Powercore Product Guide at www.colorkinetics.com/ls/essentialwhite/ ewcovemxpc/





ENERGY STAR® certified

As an ENERGY STAR certified LED luminaire, eW Cove MX Powercore exceeds ENERGY STAR requirements for efficacy, color rendering, color consistency, useful life, and power factor.

Specifications

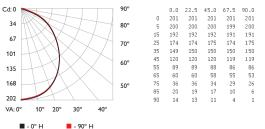
Due to continuous improvements and innovations, specifications may change without notice.

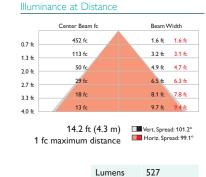
| ltem | Specification | 2700 K*, wide beam angle | | |
|-----------------------------|--|--|--|--|
| Output | Lumens† | 527 | | |
| | Efficacy (Im / W) | 43.9 | | |
| | CRI | 83 | | |
| | Lumen Maintenance‡ | 50,000 hours L70 @ 25° C 90,000 hours L50 @ 25° C | | |
| Electrical | Input Voltage | 100 / 120 / 208 / 220 – 240 / 277 VAC, auto-switching, 50 / 60 Hz | | |
| | Power Consumption | 12.0 W maximum at full output, steady state | | |
| | Power Factor | .99 @ 120 VAC | | |
| Control | Dimming | Compatible with many commercially available ELV, trailing edge, or reverse-phase control dimmers§ | | |
| | Dimensions (Height x Width x Depth) | 1.64 x 12 x 1.5 in (42 x 305 x 38 mm) | | |
| | Weight | 0.19 lbs (85 g) | | |
| | Housing | Die-cast aluminium, white powder-coated finish | | |
| | Lens | Polycarbonate | | |
| | Fixture Connections | Integral male / female connectors | | |
| Physical | Temperature Ranges | -4° – 122° F (-20° – 50° C) Operating -4° – 122° F (-20° – 50° C) Startup -40° – 176° F (-40° – 80° C) Storage | | |
| | Humidity | 0 – 95%, non-condensing | | |
| | Maximum Fixture Run Length∥ | 50 @ 100 VAC 60 @ 120 VAC 104 @ 208 VAC 115 @ 220 – 240 VAC 139 @ 277 VAC | Configuration: Fixtures installed end-to-end, 20 A circuit, standard 10 ft (3.1 m) Leader Cable | |
| Certification and Safety | Certification | UL / cUL, FCC, CE, CCC | | |
| | Environment | Dry / Damp Location, IP20 | | |
| | Energy Efficiency | ENERGY STAR, California Title 24 Compliant | | |
| | | | | |



2700 K, wide beam angle

Polar Candela Distribution





Efficacy

43.9 lm / W

For lux multiply fc by 10.7

* Color temperatures conform to nominal CCTs as defined in ANSI Chromaticity Standard C78.377A.

† Lumen measurement complies with IES LM-79-08 testing procedures.

± L70 = 70% maintenance of lumen output (when light output drops below 70% of initial output). L50 = 50% maintenance of lumen output (when light output drops below 50% of initial output). Ambient temperatures specified. Based on measurements that comply with IES LM-80-08 testing procedures. Refer to www.colorkinetics.com/support/appnotes/lm-80-08.pdf for more information.

Philips 12NC

910503700980

910503700984

910503700988

910503700992

910503701104

910503701105

910503701106

910503701107

§ Refer to www.colorkinetics.com/support/appnotes/ for specific details.

These figures, provided as a guideline, are accurate for this configuration only. Changing the configuration can affect the fixture run lengths.

> Item Number 523-000050-02

> 523-000050-06

523-000050-10

523-000050-14

223-000050-00

223-000050-01

223-000050-02

223-000050-03

Accessories

| Item | Туре | | Item Number | Philips 12NC | | |
|---|--------------------|---------------|---------------|--------------|--|--|
| Leader Cable with | UL / cUL | 10 ft (3 m) | 108-000047-00 | 910503700972 | | |
| terminator and strain relief | CE / CCC | 10 ft (3 m) | 108-000047-01 | 910503700973 | | |
| Wiring Compartment with terminator | UL / cUL | | 120-000077-01 | 910503700994 | | |
| Terminators, Quantity 10 | 120-000058-01 | 910503701119 | | | | |
| | UL / cUL | 1 ft (305 mm) | 108-000048-00 | 910503700974 | | |
| luma an Cabla | | 5 ft (1.5 m) | 108-000048-01 | 910503700975 | | |
| Jumper Cable | CE / CCC | 1 ft (305 mm) | 108-000048-02 | 910503700976 | | |
| | CE/CCC | 5 ft (1.5 m) | 108-000048-03 | 910503700977 | | |
| Mounting Track, White | 1 @ 4 ft (1219 mm) | | 120-000124-00 | 910503701787 | | |
| Use Item Number when ordering in North Americ | | | | | | |

Use Item Number when ordering in North America.



Philips Color Kinetics 3 Burlington Woods Drive Burlington, Massachusetts 01803 USA Tel 888.385.5742 Tel 617.423.9999 Fax 617.423.9998 www.philipscolorkinetics.com

Copyright © 2010 Philips Solid-State Lighting Solutions, Inc. All rights reserved. Chromacore, Chromasic, CK, the CK logo, Color Kinetics, the Color Kinetics logo, ColorBlast, ColorBlaze, ColorBurst, ColorGraze, ColorPlay, ColorReach, iW Reach, eW Reach, eW Fuse, DIMand, EssentialWhite, eW, iColor, iColor Cove, IntelliWhite, iW, iPlayer, Optibin, and Powercore are either registered trademarks or trademarks of Philips Solid-State Lighting Solutions, Inc. in the United States and / or other countries. All other brand or product names are trademarks or registered trademarks of their respective owners. Due to continuous improvements and innovations, specifications may change without notice. DAS-000069-01 R06 12-10

Fib

Туре

2700 K

3000 K

3500 K

4000 K

Red Green

Blue

Amber

| X | tu | re | 29 | 5 |
|---|----|----|----|---|
| | | | | |

Beam Angle

Wide

Wide

Wide

Wide

Wide

Wide

Wide

Wide