ColorGraze MX4 Powercore

Date:		
Type:		
Firm Name:		
Project:		

RGBA, 30° x 60° Beam Angle, 305 mm (1ft)

Exterior linear grazing luminaire with intelligent RGBW or RGBA light

ColorGraze MX4 Powercore is a high-performance, exterior linear luminaire designed to highlight architectural features ranging from surface textures and molding details to archways and windows. Graze RGBW luminaires add a separate white LED creating betterquality whites compared to RGB. Graze RGBA luminaires add a separate amber LED which expands the available range of colors to include warmer tones such as rich gold, yellow, and orange shades. Multiple fixture lengths, and beam angles support a large range of façade or surface illumination applications. Low-profile housing, connectorized cabling, a universal power input range, and direct line voltage operation make Graze luminaires easy to install and operate.



- Tailor light output to specific applications—Available in four standard lengths (1 ft, 2 ft, 3 ft, and 4 ft), and five standard 9° x 9° , 10° x 60° , 15° x 30° , 30° x 60° , and 60° x 30° beam angles.
- Flexible integration—Graze's ultra-low profile lets it fit discretely into almost any layout, from simple to elaborate.
- Customizable accessories Customize your Graze luminaire with a choice of three accessories: mounting arm, masking shield, and graze louver. Mounting arm available in three sizes and three colors (black, white, and gray), and masking shield available in four lengths (1 ft, 2 ft, 3 ft, and 4 ft).
- Integrates patented Powercore technology that controls power output to luminaires directly from line voltage – rapidly, efficiently, and accurately.
 The Color Kinetics Data Enabler Pro merges line voltage with control data and delivers them to luminaires over a single standard cable, dramatically simplifying installation and lowering total system cost.

- Graze provides years of reliable use under rugged conditions by meeting ANSI C136.31- 2010 standard with a 3G vibration rating, and elimination of water pooling on the lens.
- Works seamlessly with the Color Kinetics full range of controllers, including Light System Manager, Video System Manager, Video System Manager Pro, iPlayer 3, Antumbra iColor Keypad, and ColorDial Pro—as well as third-party controllers.
- Convenient push-and-click connectors let you easily and rapidly install Leader Cables and Jumper Cables. Constant torque locking hinges offer simple and consistent position control from various angles.

For detailed product information, please refer to the Graze Product Guide at www.colorkinetics.com/global/products/rgb/colorgraze-mx4-powercore/



Specifications

Due to continuous improvements and innovations, specifications may change without notice.

Output

•	
Beam Angle	30° x 60°
Lumens [†]	547
Efficacy (lm/W) §§	30.1
LED Channels	Red/Green/Blue/Amber

Electrical

Liootiioai	
Input Voltage	
Power Consumption	18.5 W
(Maximum at full output, steady state)	
Surge Limits ¶	1 kV maximum differential (L to N)
	2 kV maximum common (L to Gnd or N to Gnd)

For additional Surge Protection Requirements for LED Lighting Systems, please refer to www.colorkinetics.com/KB/surge-protection.

Control

Interface	Data Enabler Pro (DMX or Ethernet)

Control System

Color Kinetics full range of controllers, including Light System Manager, Video System Manager Pro, iPlayer 3, Antumbra iColor Keypad, and ColorDial Pro, or third-party controllers

Remote Monitoring & Management Works with Interact Landmark

Lumen Maintenance

Λ	bient

Threshold§	Temperature	Reported ¶¶	Calculated ¶¶
------------	-------------	-------------	---------------

Physical

Dimensions	68 x 305 x 72 mm (2.7 x 12 x 2.85 in)
(Height x Width x Depth)	
Weight	1 kg (2.1 lb)
Housing Material	Extruded anodized aluminium
Lens	Clear UV-protected polycarbonate
Luminaire Connections	Integral male/female waterproof connectors
Mounting	Multi-positional, constant torque locking hinges

Temperature Ranges

-40 to 50 °C (-40 to 122 °F) Operating -20 to 50 °C (-4 to 122 °F) Startup -40 to 80 °C (-40 to 176 °F) Storage

Vibration Resistance

Mechanical Impact

Complies with ANSI C136.31, 3G

Corrosion Resistance

Not suitable for salt spray or harsh chemical environments. Please refer to www.colorkinetics.com/KB/corrosion-resistance for more information.

umidity 0 to 95%, non-condensing

IK10

Thermal Protection enabled

For additional Thermal Protection information, please refer to https://colorkinetics.helpdocs.io/article/sh301ducix

Luminaire Run Lengths

To calculate luminaire run lengths and total power consumption for your specific installation, download the Configuration Calculator from www.colorkinetics.com/support/install_tool/

Certification and Safety

Approbation	UL/cUL, FCC Class A, CE, PSE, CQC, C-Tick
Environment	Dry/Damp/Wet Location, IP66
For additional Energy Efficiency Class Info	ormation, please refer to
https://colorkinetics.helpdocs.io/article/c	viis2p8qq.

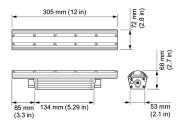
^{† 305} mm (1 ft) lumen output measurements comply with IES LM-79-08 testing procedures. 610 mm (2 ft), 914 mm (3 ft), and 1219 mm (4 ft) measurements are estimated based on the 305 mm (1 ft) measurements.

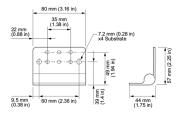
[§] Lxx = xx% lumen maintenance (when light output drops below xx% of initial output). All values are given at B10, or the median value where 90% of the LED population is better than the reported or calculated lumen maintenance measurement.

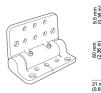
[¶] Minimum surge limits per IEC 61547, tested in accordance with IEC 61000-4-5.

^{§§} Efficacy measurements are estimated based on the 305 mm (1 ft) measurements.

Dimensions









Photometrics 305 mm (1 ft), 30° x 60° beam angle

Photometric data is based on test results from an independent NIST traceable testing lab. IES data is available at www.colorkinetics.com/global/support/ies.

Beam Angle	30° x 60°
LED	RGBA
Lumens	547.0
Efficacy (Im/W)	30.1



Illuminance at Distance

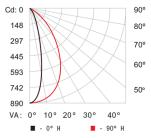


Zonal Lumen

	Zone	Lumens	%	Fixtur	`e
0	- 60	533.2		97.5	%
60	- 90	13.2		2.4	%
0	- 90	546.4		99.9	%

For lux multiply fc by 10.7

Polar Candela Distribution



	0	25	45	70	90
0	887	887	887	887	887
5	806	816	840	872	883
15	394	445	558	743	814
25	110	144	245	521	669
35	29	37	76	279	455
45	13	15	23	109	234
55	9	9	10	34	85
65	6	6	5	11	24
75	3	2	2	4	6
85	1	1	1	1	1
90	1	1	0	0	0

Coefficients of Utilization - Zonal Cavity Method

							Eff	fect	ive	Flo	or (av i	ty F	Refle	ctar	ice:	:	20%
RCC %	:	8	0			7	0			50			30			10		0
RW %			30	0	70	<u>50</u>	30	0	<u>50</u>	30	20	<u>50</u>	30	20	<u>50</u>	<u>30</u>	<u>20</u>	0
RCR:		9119							111	111	111	106			102	102	102	100
	1 11	3 1 1 0					106	93	104	102	100	100	99	97	97	96	95	93
		7 102	98	95	105	101	97	87	97	94	91	94	92	89	91	89	88	86
	3 10	2 95	90	86	100	94	89	81	91	87	84	89	85	82	86	84	81	80
	4 9	89	83	79	95	88	82	75	85	81	77	83	79	76	81	78	75	74
	5 9	2 83	77	73	90	82	77	70	80	75	72	79	74	71	77	73	70	69
	6 8	7 78	72	68	86	77	71	66	76	71	67	74	70	66	73	69	66	64
	7 8	3 73	67	63	82	73	67	62	72	66	63	70	66	62	69	65	62	61
	8 7	69	63	59	78	69	63	58	68	63	59	67	62	59	66	62	58	57
	9 7	66	60	56	74	65	60	55	64	59	56	63	59	55	63	58	55	54
1	0 7	2 62	57	53	71	62	56	52	61	56	53	60	56	52	60	55	52	51

Luminaire and Accessories

Use Item Number when ordering in North America

Luminaire	Item Number	Item 12NC
ColorGraze MX4 Powercore, RGBA, 30° x 60° Beam Angle, 305 mm (1 ft)	423-000002-03	910503704705
Accessories		
4 Conductor Leader Cable, 100 to 277 VAC, 3 m (10 ft), UL	108-000055-03	910503704066
4 Conductor Leader Cable, 100 to 277 VAC, 15.2 m (50 ft), UL	108-000055-00	910503703137
4 Conductor Leader Cable, 100 to 277 VAC, 3 m (10 ft), CE/PSE	108-000055-04	910503704067
4 Conductor Leader Cable, 100 to 277 VAC, 15.2 m (50 ft), CE/PSE	108-000055-01	910503704064
4 Conductor Leader Cable, 100 to 277 VAC, 3 m (10 ft), BIS	108-000055-13	912400137373
4 Conductor Leader Cable, 1.52 m (5 ft), UL, for Inground Enclosure	108-000055-09	912400134321
4 Conductor Leader Cable, 1.52 m (5 ft), CE, for Inground Enclosure	108-000055-10	912400134322
umper Cable for use with Graze, UL/cUL, End-to-End	108-000057-00	910503703139
umper Cable for use with Graze, UL/cUL, 305 mm (1 ft)	108-000057-03	910503704076
umper Cable for use with Graze, UL/cUL, 1.5 m (5 ft)	108-000057-06	910503704079
umper Cable for use with Graze, CE/PSE, End-to-End	108-000057-01	910503704074
umper Cable for use with Graze, CE/PSE, 305 mm (1 ft)	108-000057-04	910503704077
umper Cable for use with Graze, CE/PSE, 1.5 m (5 ft)	108-000057-07	910503704080
umper Cable for use with Graze, BIS, End-to-End	108-000057-18	912400137377
umper Cable for use with Graze, BIS, 1.5 m (5 ft)	108-000057-19	912400137378
Architectural Mounting Arm, Short, Gray	120-000206-00	912400136642
Architectural Mounting Arm, Medium, Gray	120-000206-01	912400136643
Architectural Mounting Arm, Long, Gray	120-000206-02	912400136644
Symmetric Louver, 305 mm (1 ft)	120-000202-00	912400135849
Masking Shield, 305 mm (1 ft)	120-000203-00	912400135857
Graze Glare Shield, 305 mm (1 ft)	120-000081-00	910503700745
nground Enclosure, Outer Box for 305 mm (1 ft) luminaire	120-000190-01	912400133685
nground Enclosure, Inner Box for 305 mm (1 ft) luminaire	120-000190-00	912400133684
Power Supplies		
Data Enabler Pro, 3/4 in / 1/2 in NPT (U.S. trade size conduit)	106-00004-00	910503701210
Data Enabler Pro, PG21/PG13 (metric size conduit)	106-000004-01	910503701211

