ColorGraze MX4 Powercore

Date:		
Type:		
Firm Name:		
Project:		

RGBA, 10° x 60° Beam Angle, 1219 mm (4 ft)

Exterior linear grazing luminaire with intelligent RGBW or RGBA light

ColorGraze MX4 Powercore is a high-performance, exterior linear luminaire designed to highlight architectural features ranging from surface textures and molding details to archways and windows. Graze RGBW luminaires add a separate white LED creating betterquality whites compared to RGB. Graze RGBA luminaires add a separate amber LED which expands the available range of colors to include warmer tones such as rich gold, yellow, and orange shades. Multiple fixture lengths, and beam angles support a large range of façade or surface illumination applications. Low-profile housing, connectorized cabling, a universal power input range, and direct line voltage operation make Graze luminaires easy to install and operate.



- Tailor light output to specific applications—Available in four standard lengths (1 ft, 2 ft, 3 ft, and 4 ft), and five standard 9° x 9° , 10° x 60° , 15° x 30° , 30° x 60° , and 60° x 30° beam angles.
- Flexible integration—Graze's ultra-low profile lets it fit discretely into almost any layout, from simple to elaborate.
- Customizable accessories Customize your Graze luminaire with a choice of three accessories: mounting arm, masking shield, and graze louver.

 Mounting arm available in three sizes and three colors (black, white, and gray), and masking shield available in four lengths (1 ft, 2 ft, 3 ft, and 4 ft).
- Integrates patented Powercore technology that controls power output to luminaires directly from line voltage – rapidly, efficiently, and accurately.
 The Color Kinetics Data Enabler Pro merges line voltage with control data and delivers them to luminaires over a single standard cable, dramatically simplifying installation and lowering total system cost.

- Graze provides years of reliable use under rugged conditions by meeting ANSI C136.31- 2010 standard with a 3G vibration rating, and elimination of water pooling on the lens.
- Works seamlessly with the Color Kinetics full range of controllers, including Light System Manager, Video System Manager, Video System Manager Pro, iPlayer 3, Antumbra iColor Keypad, and ColorDial Pro—as well as third-party controllers.
- Convenient push-and-click connectors let you easily and rapidly install Leader Cables and Jumper Cables. Constant torque locking hinges offer simple and consistent position control from various angles.

For detailed product information, please refer to the Graze Product Guide at www.colorkinetics.com/global/products/rgb/colorgraze-mx4-powercore/



Specifications

Due to continuous improvements and innovations, specifications may change without notice.

Output

10° x 60°
2,172
30.1
Red/Green/Blue/Amber

Electrical

Input Voltage	100 to 277 VAC, auto-ranging, 50/60 Hz
Power Consumption	74 W
(Maximum at full output, steady state)	
Surge Limits ¶	1 kV maximum differential (L to N)

1 kV maximum differential (L to N) 2 kV maximum common (L to Gnd or N to Gnd)

For additional Surge Protection Requirements for LED Lighting Systems, please refer to www.colorkinetics.com/KB/surge-protection.

Control

Interface	Data Enabler Pro (DMX or Ethernet)

Control System

Color Kinetics full range of controllers, including Light System Manager, Video System Manager Pro, iPlayer 3, Antumbra iColor Keypad, and ColorDial Pro, or third-party controllers

Remote Monitoring & Management Works with Interact Landmark

Amhient

Lumen Maintenance

	7 1111010110		
Threshold§	Temperature	Reported ¶¶	Calculated ¶¶
L 70	25 °C	70,000	> 100,000
	50 °C	65,000	> 100,000
L 50	25 °C	75,000	
	50 °C	70,000	

Physical

Dimensions	68 x 1219 x 72 mm (2.7 x 48 x 2.85 in)
(Height x Width x Depth)	
Weight	4.2 kg (9.3 lb)
Housing Material	Extruded anodized aluminium
Lens	Clear UV-protected polycarbonate
Luminaire Connections	Integral male/female waterproof connectors
Mounting	Multi-positional, constant torque locking hinges

Temperature Ranges

-40 to 50 °C (-40 to 122 °F) Operating -20 to 50 °C (-4 to 122 °F) Startup

-40 to 80 °C (-40 to 176 °F) Storage

Vibration Resistance

Not compliant to ANSI C136.31, 3G. Special orders are available to conform to the standard. Please contact your Color Kinetics Lighting Sales rep for custom configurations.

Mechanical Impact IK10

Corrosion Resistance

Not suitable for salt spray or harsh chemical environments. Please refer to www.colorkinetics.com/KB/corrosion-resistance for more information.

Humidity 0 to 95%, non-condensing

Thermal Protection enabled

For additional Thermal Protection information, please refer to https://colorkinetics.helpdocs.io/article/sh301ducix

Luminaire Run Lengths

To calculate luminaire run lengths and total power consumption for your specific installation, download the Configuration Calculator from www.colorkinetics.com/support/install_tool/

Certification and Safety

Approbation	UL/cUL, FCC Class A, CE, PSE, CQC, C-Tick
Environment	Dry/Damp/Wet Location, IP66
For additional Energy Efficiency Class Info	ormation, please refer to
https://colorkinetics.helpdocs.io/article/c	viis2p8qq.





^{† 305} mm (1 ft) lumen output measurements comply with IES LM-79-08 testing procedures. 610 mm (2 ft), 914 mm (3 ft), and 1219 mm (4 ft) measurements are estimated based on the 305 mm (1 ft)

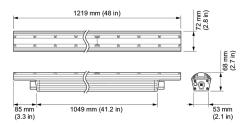
[§] Lxx = xx% lumen maintenance (when light output drops below xx% of initial output). All values are given at B10, or the median value where 90% of the LED population is better than the reported or calculated lumen maintenance measurement.

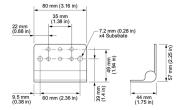
 $[\]P$ Minimum surge limits per IEC 61547, tested in accordance with IEC 61000-4-5.

^{\$\$} Efficacy measurements are estimated based on the 305 mm (1 ft) measurements.


^{¶¶} Lumen maintenance figures are based on lifetime prediction graphs supplied by LED source manufacturers. Whenever possible, figures use measurements that comply with IES LM-80-08 testing procedures. In accordance with TM-21-11, Reported values represent the interpolated value based on six times the LM-80-08 total test duration (in hours). Calculated values represent time durations that exceed six times the total test duration.

Dimensions









Photometrics 305 mm (1 ft), 10° x 60° beam angle

Photometric data is based on test results from an independent NIST traceable testing lab. IES data is available at www.colorkinetics.com/global/support/ies.

Beam Angle	10° x 60°
LED	RGBA
Lumens	543.0
Efficacy (lm/W)	30.1



Illuminance at Distance

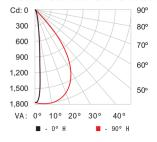


Zonal Lumen

	Zone	Lumens	% Fixture
0	- 60	534.7	98.5 %
60	- 90	7.7	1.4 %
0	- 90	542.4	99.9 %

For lux multiply fc by 10.7

Polar Candela Distribution



	0	25	45	70	90
0	1766	1766	1766	1766	1766
5	1175	1243	1478	1743	1786
15	158	200	331	1090	1761
25	21	32	85	425	1543
35	7	10	20	171	1028
45	4	5	8	58	395
55	3	3	4	17	87
65	2	2	2	6	26
75	1	1	1	2	9
85	1	1	0	1	1
90	0	0	0	0	C

Coefficients of Utilization - Zonal Cavity Method

							Ef	fect	ive	Flo	or (Cavi	ty F	Refle	ctar	ice:	2	20%
RCC %:		8	0			7	0			50			30			10		0
RW %:		<u>50</u>	30	0	70	<u>50</u>	<u>30</u>	0	50	30	20	50	<u>30</u>	20	50	30	20	0
RCR: 0	119								111	111	111	106	106	106	102	102	102	100
1	1114	111	109	106	111	109	107		105	103	101	101	100	98	98	97	96	94
2		104	100	97	106	102	98	89	99	96	93	96	93	91	93	91	89	88
3	103	97	92	89	101	96	91	83	93	89	86	91	88	85	89	86	84	82
4	98	91	86	82	97	90	85	78	88	84	81	86	83	80	84	81	79	77
5	94	- 86	81	77	92	85	80	74	83	79	76	82	78	75	80	77	74	73
6	90	82	76	72	88	81	75	70	79	75	71	78	74	71	77	73	70	69
7	86	77	72	68	85	77	71	66	75	71	67	74	70	67	73	69	67	65
8	82	74	68	64	81	73	68	63	72	67	64	71	67	64	70	66	63	62
9	79	70	65	61	78	70	64	60	69	64	61	68	64	61	67	63	60	59
10	76	67	62	58	75	67	62	58	66	61	58	65	61	58	64	60	58	56

Luminaire and Accessories

Use Item Number when ordering in North America

Luminaire	Item Number	Item 12NC
ColorGraze MX4 Powercore, RGBA, 10° x 60° Beam Angle, 1219 mm (4 ft)	423-000002-16	910503704718
Accessories		
4 Conductor Leader Cable, 100 to 277 VAC, 3 m (10 ft), UL	108-000055-03	910503704066
4 Conductor Leader Cable, 100 to 277 VAC, 15.2 m (50 ft), UL	108-000055-00	910503703137
4 Conductor Leader Cable, 100 to 277 VAC, 3 m (10 ft), CE/PSE	108-000055-04	910503704067
4 Conductor Leader Cable, 100 to 277 VAC, 15.2 m (50 ft), CE/PSE	108-000055-01	910503704064
4 Conductor Leader Cable, 100 to 277 VAC, 3 m (10 ft), BIS	108-000055-13	912400137373
4 Conductor Leader Cable, 1.52 m (5 ft), UL, for Inground Enclosure	108-000055-09	912400134321
4 Conductor Leader Cable, 1.52 m (5 ft), CE, for Inground Enclosure	108-000055-10	912400134322
umper Cable for use with Graze, UL/cUL, End-to-End	108-000057-00	910503703139
umper Cable for use with Graze, UL/cUL, 305 mm (1 ft)	108-000057-03	910503704076
umper Cable for use with Graze, UL/cUL, 1.5 m (5 ft)	108-000057-06	910503704079
umper Cable for use with Graze, CE/PSE, End-to-End	108-000057-01	910503704074
umper Cable for use with Graze, CE/PSE, 305 mm (1 ft)	108-000057-04	910503704077
umper Cable for use with Graze, CE/PSE, 1.5 m (5 ft)	108-000057-07	910503704080
umper Cable for use with Graze, BIS, End-to-End	108-000057-18	912400137377
umper Cable for use with Graze, BIS, 1.5 m (5 ft)	108-000057-19	912400137378
Architectural Mounting Arm, Short, Gray	120-000206-00	912400136642
Architectural Mounting Arm, Medium, Gray	120-000206-01	912400136643
Architectural Mounting Arm, Long, Gray	120-000206-02	912400136644
Symmetric Louver, 1219 mm (4 ft)	120-000202-03	912400135852
Masking Shield, 1219 mm (4 ft)	120-000203-03	912400135860
Graze Glare Shield, 1220 mm (4 ft)	120-000081-03	910503700748
nground Enclosure, Outer Box for 1219 mm (4 ft) luminaire	120-000190-07	912400133691
nground Enclosure, Inner Box for 1219 mm (4 ft) luminaire	120-000190-06	912400133690
Power Supplies		
Data Enabler Pro, 3/4 in / 1/2 in NPT (U.S. trade size conduit)	106-00004-00	910503701210
Data Enabler Pro, PG21/PG13 (metric size conduit)	106-00004-01	910503701211

